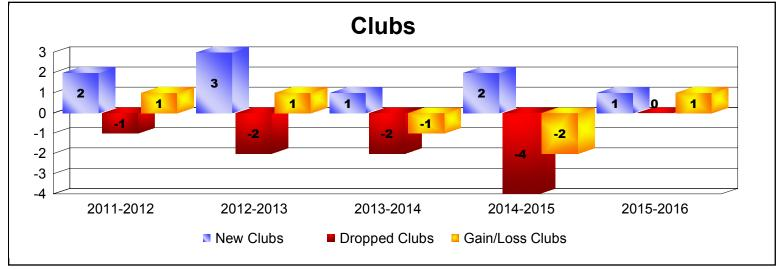
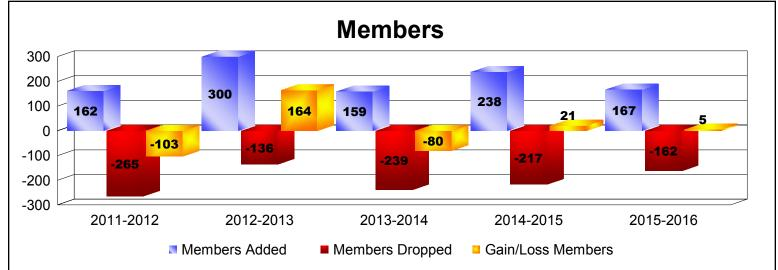
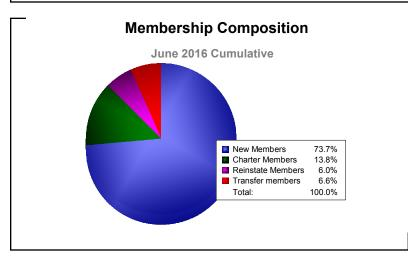
District 310 A2

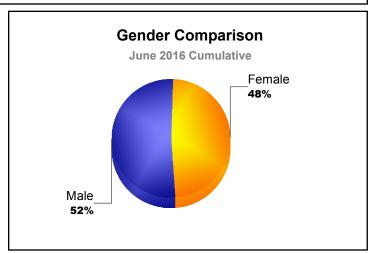
As of June 2016 Cumulative

Year	New Clubs	Dropped Clubs	Gain/ Loss Clubs	New Members	Charter Members	Reinstate Members	Transfer Members	Total Member Added	Total Members Dropped	Gain/ Loss Members
2011-2012	2	-1	1	51	102	7	2	162	-265	-103
2012-2013	3	-2	1	219	72	7	2	300	-136	164
2013-2014	1	-2	-1	128	25	4	2	159	-239	-80
2014-2015	2	-4	-2	159	60	19	0	238	-217	21
2015-2016	1	0	1	123	23	10	11	167	-162	5
Average	2	-2	0	136	56	9	3	205	-204	1









MBR0065 Page 1 of 1 9/15/2016 10:47:04AM